# Generation Of Electricity Using Vermicompost With Different Substrates Through Single Chamber MFC Approach

## Amit Prem Khare<sup>1</sup>, Dr.Hemlata Bundela<sup>2</sup>

<sup>1</sup>M.Tech Scholar, Energy Technology, Takshshila Institute of Engineering & Technology, Jabalpur, M P, India. <sup>2</sup>Professor, Takshshila Institute of Engineering & Technology, Jabalpur, M P, India.

## Abstract:

The application of Microbial Fuel Cell (MFC) for electricity generation has been developing recently. In recent years, researchers have shown that MFC can be used to produce electricity from water containing glucose, acetate or lactate. This research explores the application of Single chamber MFC in generating electricity using different waste water mixed with vermicompost from Jabalpur. In order to obtain the aim of this research, a system of MFC with microbes has been used. Based on the result of different types of waste water samples with vermicompost, it found that the maximum voltage generated among all the three combinations is 385mV at day five by waste water of biscuit factory mixed with vermicompost. The potential difference generated by the MFC was measured using multimeter.

Key Words - MFC, Waste water.

## **I INTRODUCTION**

Energy calamity in India is rising each year, as there is constant acclivity in the price of fuels and also due to depletion of fossil fuels to a larger level [1]. The demand for an alternating fuel has erupted extensive research in discovering a potential, economical and reusable source for energy manufacture. For constructing a sustainable world we require to minimize the expenditure of fossil fuels as well as the pollution generated. These two aims can be accomplished all together by treating the waste water (From disposing waste to using it). Industrial waste, agricultural waste and household waste are ideal substrates for energy productions as they are rich in organic contents.

MFC (Microbial fuel cell) can be best defined as a fuel cell where microbes act as catalyst in degrading the organic content to produce electricity. It is a device that straight away converts microbial metabolic or enzyme catalytic energy into electricity by using usual electrochemical technology [2].

In direct electron transfer, there are several microorganisms (Eg. Shewanella putrefaciens,

Geobacter sulferreducens, G. metallireducens and Rhodoferax ferrireducens) that transfer electrons from inside the cell to extracellular acceptors via ctype cytochromes, biofilms and highly conductive pili (nanowires) [3]. These microorganisms have high Coulombic efficiency and can form biofilms on the anode surface that act as electron acceptors and transfer electrons directly to the anode resulting in the production of more energy [4] [5].

In indirect electron transfer, electrons from microbial carriers are transported onto the electrode surface either by a microorganism's (Shewanella oneidensis, Geothrix fermentans) own mediator which in turn facilitate extracellular electron transfer or by added mediators. The MFCs that use mediators as electron shuttles are called mediator MFCs. Mediators provide a platform for the microorganisms to generate electrochemically active reduced products. The reduced form of the mediator is cell permeable, accept electrons from the electron carrier and transfer them onto the electrode surface [6]. Usually neutral red, thionine, methylene blue, anthraquinone-2, 6disulfonate, phenazines and iron chelates are added to the reactor as redox mediators [7]. Various types of the microbial fuel cell exists, differing majorly on the source of substrates, microbes used and mechanism of electron transfer to the anode. Based on mechanism of electron transfer to the anode, there are two types of microbial fuel cell which are the mediator microbial fuel cell and the mediator-less microbial fuel cell.

Mediator-less microbial fuel cells are use special microbes which possess the ability to donate electrons to the anode provided oxygen (a stronger electrophilic agent) is absent [8],[9]. There are variants of the mediator-less microbial fuel cell which differ with respect to the sources of nutrient and type of inoculum used.

Mediator-microbial fuel cells are microbial fuel cells which use a mediator to transfer electrons produced from the microbial metabolism of small chain carbohydrates to the anode [10]. This is necessary

ISSN: 2231-5381 <a href="http://www.ijettjournal.org">http://www.ijettjournal.org</a> Page 4206

because most bacteria cannot transfer electrons directly to the anode [8]. Mediators like thionine, methyl blue, methyl viologen and humic acid tap into the electron transport chain and abstract electrons (becoming reduced in the process) and carry these electrons through the lipid membrane and the outer cell membrane [11],[12].

## II MATERIAL AND METHOD

## 2.1 MFC construction

## 2.1.1 Electrode

Carbon electrode was used at both the ends of cathode and anode and tightly fixed with the single container containing medium, culture and buffer.

#### 2.1.2 Anodic Chamber

The 2 liters sterilized plastic bottle is used for this purpose. The bottle is surface sterilized by washing with 70% ethyl alcohol and 1% HgCl<sub>2</sub> solution followed by UV exposure for 15 minutes. Then the medium was filled in it. Methylene blue, waste water sample and bacteria was added to it.

#### 2.1.3 Salt bridge

The salt bridge was prepared by dissolving 3% agar in 1M KCl. The mixture was boiled for 2 minutes and casted in the PVC pipe. The salt bridge was properly sealed and kept in refrigerator for proper settling. The cathode was placed over the salt bridge.

## 2.1.4 Substracts

There are different types of substrates has been used. In my study, first substrates is collected from Waste water of biscuit factory Jabalpur, second is the waste water from potato processing factory Jabalpur and third substrates is cow dung has been used. It contains organic matter like starch , glucose, and sucrose which is used by bacteria for growth. Vermicompost is collected from Jabalpur and it has been mixed with all the three substrates.

## 2.1.5 Mediator

Methylene blue is a redox indicators act as electron shuttles that are reduced by microorganisms and oxidized by the MFC electrodes thereby transporting the electrons produced via biological metabolism to the electrodes in a fuel cell.

#### 2.1.6 Circuit Assembly

Single chamber was internally connected by salt bridge and externally the circuit was connected with wires which were joined to the two electrodes at its two ends and to the multimeter by another two ends. The potential difference generated by the Fuel Cell was measured by using multimeter.

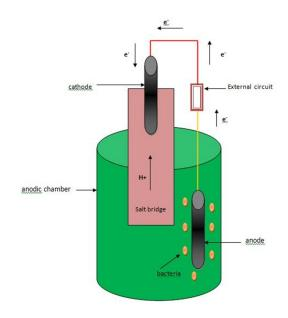


Figure-1 Schematic diagram of Single chamber MFC

## 2.2 MFC Operation

This research intends to utilize the waste water to generate electricity in Single chamber Microbial Fuel Cell system. The micro organisms are used as biocatalyst. The bacteria will convert sugar components in the waste water into Carbon dioxide, where in the intermediate process will be released electron generating electricity in MFC system. The salt bridge was cast in a PVC pipe. The cathode was placed over the salt bridge. The substrates (waste water) mixed with vermicompost was added in the anodic chamber. The anodic chamber was completely sealed to maintain anaerobic condition. The voltage generation was recorded at daily basis for bacterial isolate in presence of mediator. The MFC set up was kept at static conditions.

## III RESULTS AND DISCUSSION

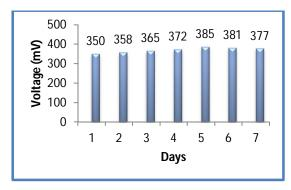
## 3.1 Biscuit factory mixed with Vermicompost

The voltage generation was recorded per day throughout the week for the waste water sample of biscuit factory mixed with vermicompost. There was a definite increase in the voltage till the day five and after that voltage has been decreased, as we can see from Table-1 and Figure-2. It was observed that for a whole week, the maximum potential 385 mV to generate electricity at day five and minimum potential 350 mV at day one.

Table-1: Maximum Voltage generated with Waste water of biscuit factory and Vermicompost.

days	Maximum voltage generated in (mV)
1	350
2	358
3	365
4	372
5	385
6	381
7	377

Figure-2: Graph representing voltage generated with Waste water of biscuit factory and Vermicompost with respect to time (days).



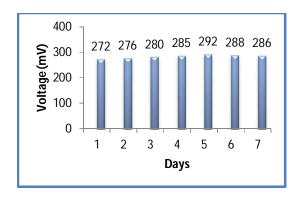
## 2. Potato processing factory mixed with Vermicompost

The voltage generation was recorded per day throughout the week for the waste water sample of potato processing factory mixed with vermicompost. There was a definite increase in the voltage till the day five and after that voltage has been decreased, as we can see from Table-2 and Figure-3. It was observed that for a whole week, the maximum potential 292 mV to generate electricity at day five and minimum potential 272 mV at day one.

Table-2: Maximum Voltage generated with Waste water of Potato processing factory and Vermicompost

days	Maximum voltage generated in (mV)
1	272
2	276
3	280
4	285
5	292
6	288
7	286

Figure-3: Graph representing voltage generated with Waste water of Potato processing factory and Vermicompost with respect to time (days).



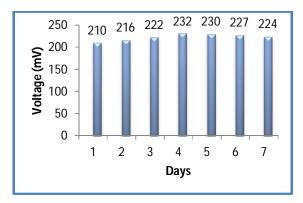
## 3.3 Cow dung mixed with Vermicompost.

The voltage generation was recorded per day throughout the week for the sample of cow dung mixed with vermicompost. There was a definite increase in the voltage till the day four and after that voltage has been decreased, as we can see from Table-3 and Figure-4. It was observed that for a whole week, the maximum potential 232 mV to generate electricity at day four and minimum potential 210 mV at day one.

Table-3: Maximum Voltage generated with Cow dung and Vermicompost.

days	Maximum voltage generated in (mV)
1	210
2	216
3	222
4	232
5	230
6	227
7	224

Figure-4: Graph representing voltage generated with Cow dung and Vermicompost with respect to time (days).



Microbial fuel cell is based upon the basic principle in which biochemical energy is converted into electrical energy. Consumption of organic substrate (e.g. glucose) by microorganism in aerobic condition produce CO<sub>2</sub> and H<sub>2</sub>O.

$$C_6H_{12}O_6 + 6H_2O + 6O_2 \rightarrow 6CO_2 + 12H_2O$$

If the terminal electron acceptor oxygen is replaced by mediator then the electrons will be trapped by mediator, which will get reduced and transport to electrons to the electrode at anodic chamber .However when oxygen is not present (anaerobic condition) they produce carbon dioxide, protons and electrons as described below [13].

$$\begin{array}{c} {\rm C_6H_{12}O_6 + \ 6H_2O \rightarrow 6CO_2 + 24H^+ + \ 24e^- \\ \qquad \qquad ( \ \, {\rm Anode} \ ) \\ 24H^+ + 24e^- + 6O_2 \rightarrow 12H_2O \\ \qquad \qquad ( \ \, {\rm Cathode} \ ) \\ \end{array}$$

Based on the result, it was found that maximum voltage (385mV) at day five was generated by the mixture of biscuit factory with vermicompost, maximum voltage ( 292mV ) at day five was generated by the mixture of potato processing waste water with vermicompost and maximum voltage (232mV) at day four was generated by the mixture of cow dung with vermicompost. The MFC was run up to one week and the voltage was recorded daily basis in the presence of mediator. Comparing above all the three results we got the maximum voltage generated is 385mV at day five.

#### IV CONCLUSION

Microorganisms that can combine the oxidation of organic biomass to electron transfer to electrodes put forward the self-sufficient systems that can successfully convert waste organic matter and reusable biomass into electricity. Oxidation of these newly rigid sources of organic carbon does not supply net carbon dioxide to the environment and unlike hydrogen fuel cells, there is no requirement for wide pre-handing out of the fuel or for costly catalysts. With the suitable optimization, microbial fuel cells might be able to power an extensive collection of broadly used procedure. Technology of Microbial Fuel Cell is one alternative of energy production using renewable resource.

## REFERENCES

- Rakesh Reddy N, Nirmal Raman K, Ajay Babu OK and Muralidharan A, Potential stage in wastewater treatment for generation of bioelectricity using MFC, Current Research Topics in Applied Microbiology and Microbial Biotechnology 1,322-326,2007.
- Allen R.M, Bennetto H.P, Microbial fuel production electricity from carbohydrates, Appl Biochem Biotechnol, 39-40:27-40,1993.
- R.L, electric: Derek The microbe conversion of organic matter into electricity, Current opinion in Biotechnology 19,564-571,2008.
- Chaudhuri S.K, and Lovley D.R, Electricity generation by direct oxidation of glucose in mediatorless microbial fuel cells, Nature biotechnology 21, 1229-1232,2003.
- Kim H.J, Park H.S, Hyun M.S, Chang I.S, Kim M and Kim B.H, A mediator-less microbial fuel cell using a metal reducing bacterium. Shewanella putrefaciens,

- Enzyme and Microbial Technology 30, 145-152,2002.
- [6] Lovley D.R, Bug juice: harvesting electricitywith microorganisms, Nat Rev Micro 4, 497-508,2006.
- [7] Du Z, Li H and Gu T, A state of the art review on microbial fuel cells: A Promising technology for wastewater treatment and bioenergy, Biotechnology Advances 25, 464-482,2007.
- [8] Scholz F, Mario J, Chaudhuri S.K, Bacterial Batteries, *Nature Biotechnology*. Vol. 21(10) pp 1151-1152,2003.
- [9] Mohan V, Roghavalu S, Srikanth G and Sarma P, Bioelectricity production by mediatorless microbial fuel cells under acidophilic conditions using wastewater as substrate loading rate, *Current Science*. Vol. 92 (12) pp 1720 – 1726,2007.
- [10] Logan B.E, Hamelers P, Rozendal R, Schroder U, Keller I, Freuguia S, Alterman P, Verstraete W and Rabaey K, Microbial Fuel Cells: Methodology and Technology, Environmental Science and Technology, Vol. 40: 5181 – 5192,2006.
- [11] DiBucci J and Boland T, Turning waste into wealth, the future of microbial fuel cells, Paper #1065, Conference Session #C5, Eleventh Annual Conference, Swanson School of Engineering, University of Pittsburgh, 2011.
- [12] Kim J, Han S, Oh S and Park K, A Non-Pt Catalyst for Improved Oxygen Reduction Reaction in Microbial Fuel Cells, *Journal of the Korean Electrochemical Society*, Vol. 14 (2): 71 – 76,2011.
- [13] Scott K and Murano C, Microbial fuel cells utilizing carbohydrates, *Journal of Chemical Technology and Biotechnology*, Vol. 82 pp 92 100,2007.